



Ski-doo 900 – Blow-off Valve Kit Installation Instructions 193-110


- 1. Remove hood per manufactures service manual instructions.
- 2. If silicone tube kit has been previously installed, remove the aluminum plug on the side of the air box charge tube before installing the blow-off valve



Straightline Performance 15250 Hornsby Rd Forest Lake, MN 55025 651-466-0212 www.straightlineperformance.com



Straightline Performance 15250 Hornsby Rd Forest Lake, MN 55025 651-466-0212 www.straightlineperformance.com



- Jetting Requirements- No Jetting Required
- Clutching Requirements-No Clutching Required
- Facebook @ straightlineperformanceinc1 Youtube @ straightlineperfinc Twitter @ straightlineperf Technical Question Please Email <u>Tech@straightlineperformance.com</u>

: Bill of Materials (BOM)

Qty	Part Number	Description	In Box
1	BOV-007-BK	Blow-off valve	
33"	IT-227-100-Hose	air box to sensing hose	
1	NP-121	Nipple-air box	
4	63130	14.5" black cable tie	
2	NP-211	Small cable tie	
1		Instructions	

Checked By:	